

NetOrder 3.0.0 API Reference Rev. 1.03

Noritsu Koki Co., Ltd.

Table of contents

1. RI	EVISION HISTORY	
2. SC	COPE	
	VERVIEW	
3.1.	SHEET PAPER SUPPORT	
3.2. 3.3.	DUPLEX PRINTING.	
3.3. 3.4.	RESOLUTION CHANGE	
	ERM	
	PRUCTURE	
	PI	
7. SE	EQUENCE	5
8. RI	EFERENCE	
8.1.	QSS_PRINTER_INFO(WSQSS_PRINTER_INFO)	
8.2.	QSS_PAPER_INFO_AD(WSQSS_PAPER_INFO_AD)	
8.3.	QSS_FRAME_PARAM_AD(WSQSS_FRAME_PARAM_AD)	
8.4.	QSS_ORDER_PARAM_AD(WSQSS_ORDER_PARAM_AD)	
8.5.	QSSGETPRINTERINFO	
8.6.	· · · · ·	
8.0	6.1. Command for TCP/IP	2
	6.2. Return Value	
	6.3. Description	
8.7.	V	
	7.1. Command Format for TCP/IP	
	7.2. Return Value	
8.8.	QSSSETORDERAD	
	8.2. Return Value	
	8.3. Description	
8.9.		
	9.1. Command for TCP/IP	
8.3	9.2. Return Value	
8.8	9.3. Description	24
9. NO	OTE FOR USING THE ADVANCED FUNCTIONS	27
9.1.	PRINTING ON THE SHEET PAPER	27
9.2.	DUPLEX PRINTING.	
9.3.	CHANGING RESOLUTION	
9.4.	SETTING UP PAPER INFORMATION	
10.	NOTE FOR USING THE FAST PRINT FUNCTION	30
10.1.	. WHEN NOT USING THE FAST PRINT FUNCTION	30
10.2		

1. Revision History

Date	Description	Revision
Nov 5, 2008	Newly created	1.00
Dec 25, 2008	Description of the following variables were added:	1.01
	QSS_ORDER_PARAM_AD ::PaperLengthMin	
	QSS_ORDER_PARAM_AD ::PaperLengthMax	
	QSS_ORDER_PARAM_AD ::PaperLengthMinB	
	QSS_ORDER_PARAM_AD ::PaperLengthMaxB	
	QSS_ORDER_PARAM_AD ::PaperLengthMinC	
	QSS_ORDER_PARAM_AD ::PaperLengthMaxC	
	QSS_ORDER_PARAM_AD ::PaperLengthMinD	
	QSS_ORDER_PARAM_AD ::PaperLengthMaxD	
Jan 16, 2009		1.02
Feb 5, 2009	When paper name is specified in PaperName, paper width	1.03
	and surface info is not used.	

2. Scope

This document explains NetOrder 3.0.0 that has been added to EZ Controller. Supported OS are Windows 2000, XP (x32), Vista (x32), XP (x64) and Vista (x64). NetOrder 3.0.0 is available for 32-and 64-bit native applications.

3. Overview

NetOrder 3.0.0 provides applications with the functions to print on the material such as postcard, greeting card and photo book on the dry minilabs that support sheet paper and duplex printing. This document explains how to incorporate NetOrder 3.0.0 to the application. NetOrder SDK 3.0.0 is required to make these new functions available with the application.

Added functions are as follows:

- Sheet paper support
- Duplex printing
- Resolution change
- Collation

3.1. Sheet Paper Support

Printing on the sheet paper is available. Note that this function is available only with the dry minilab that supports sheet paper.

3.2. Duplex Printing

Duplex printing on the sheet paper is available with the dry minilabs that are capable of duplex printing.

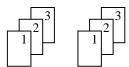
3.3. Resolution change

It is possible to change resolution and gradation for printing with respect to each paper type.

3.4. Collation

When making multiple copies of photos and/or photobooks, they can be collated for each group, which will make it easier to make photobooks and to sort prints.

Collation:



Copyright © Noritsu Koki Co., Ltd.

4. Term

Dry minilab	Inkjet type minilab (e.g. M300, D701)
Fast print	When printer is ready for printing, it will not wait for the entire order to be
	received but start printing as soon as it finishes receiving each image within
	an order.

5. Structure

Structure	Structure for TCP/IP	Description
QSS_PRINTER_INFO	WSQSS_PRINTER_INFO	Store the information unique to
		NetOrder and the printer.
QSS_PAPER_INFO_AD	WSQSS_PAPER_INFO_AD	Store the information of available
		paper.
QSS_FRAME_PARAM_AD	WSQSS_FRAME_PARAM_AD	Store the image information.
QSS_ORDER_PARAM_AD	WSQSS_ORDER_PARAM_AD	Store the order information.

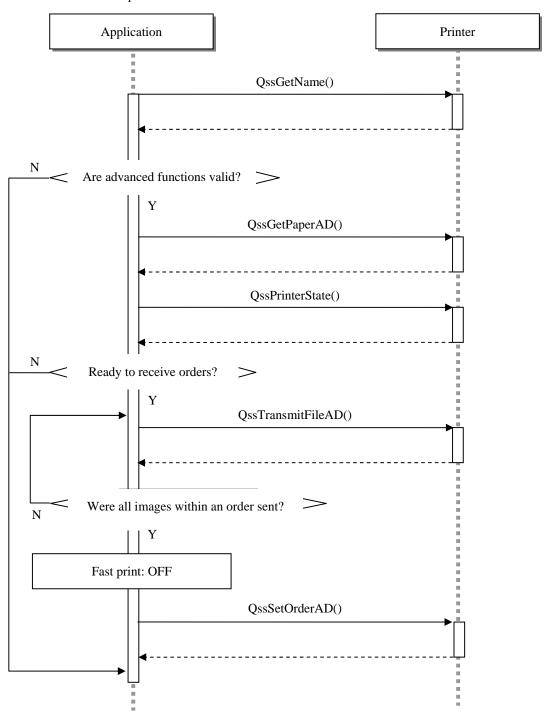
6. API

API	Command ID for TCP/IP		Description	Remarks
QssGetName	Request	0100H	Get the information that is unique to NetOrder and the printer from	
	Response	0110H	the printer.	
QssGetPaperAD	Request	2100H	Get the information of the	Newly added
	Response	2101H	available paper from the printer.	API
QssTrasmitFileAD	Request	2200H	H Send the image data to the printer.	Newly added
	Response	2201H		API
QssSetOrderAD Request	Request	2300H	Send the order to the printer.	Newly added
	Response	2301H		API
QssSetBlankPageAD	Request	2400H	Insert a blank page. To be used to insert a blank page for photo book	Newly added API
	Response	2401H	printing.	

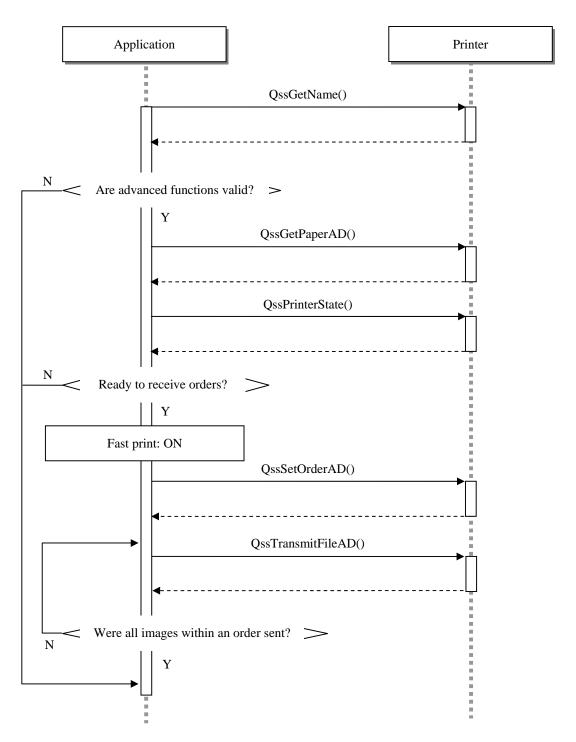
7. Sequence

Call the API when QSS_PRINTER_INFO ::EnableExtension of QssGetName() is QSS_TRUE.

- When the fast print function is not used:



- When the fast print function is used:



8. Reference

8.1. QSS_PRINTER_INFO(WSQSS_PRINTER_INFO)

```
typedef struct _QSS_PRINTER_INFO {
                         Name[20];
        char
        unsigned long
                         Version;
        unsigned char
                         IPAddress[4];
        unsigned short
                         SystemInfo;
                         EnableExtension; **
        unsigned short
        unsigned short
                         EnableBothSidePrint; **
        unsigned char
                         Reserve[30];
    } QSS_PRINTER_INFO;
   [For TCP/IP]
    typedef struct _WSQSS_PRINTER_INFO {
        unsigned char
                         Name[20];
                         Version:
        unsigned long
        unsigned char
                         IPAddress[4];
        unsigned short
                         SystemInfo;
                         EnableExtension; **
        unsigned short
                         EnableBothSidePrint; **
        unsigned short
        unsigned char
                         Reserve[30];
    } WSQSS_PRINTER_INFO;
** shows the difference from ver. 2.3.0.
    Name [out]
        Model name of the printer. The string is NULL terminated.
    Version [out]
        Version of NetOrder. The version is set in hexadecimal.
        If the version is 3.0.0.0, 0x03000000 is set.
    IPAddress [out]
        IP address of the printer
   SystemInfo [out]
        Unused
```

Specify whether the advanced functions are valid. Advanced functions are available when valid.

QSS_TRUE	1	Valid. Advanced API's such as QssSetOrderAD() are available.
QSS_FALSE	0	Invalid

EnableBothSidePrint

EnableExtension [out]

Specify whether duplex printing is valid. Duplex printing is available when valid. You can check whether the printer supports duplex printing with this variable.

		6
QSS_TRUE	1	Valid. Duplex printing is available.
QSS_FALSE	0	Invalid

Reserve

Unused

8.2. QSS_PAPER_INFO_AD(WSQSS_PAPER_INFO_AD)

```
unsigned short
                     PaperLengthMax;
    unsigned short
                     PaperSource; **
                     PaperName[32]; **
    char
                     Borderless; **
    unsigned short
                     TrimTop; **
    short
                     TrimBottom; **
    short
                     TrimLeft; **
    short
                     TrimRight; **
    short
                     PaperTone; **
    unsigned short
    unsigned char
                     Reserve[38];
} QSS_PAPER_INFO_AD;
[For TCP/IP]
typedef struct _WSQSS_PAPER_INFO_AD {
    unsigned short
                     PaperWidth;
    unsigned short
                     Resolut;
    unsigned short
                     MagazineState;
    unsigned long
                     PaperRemaind;
    unsigned short
                     Surface;
                     PaperLengthMin;
    unsigned short
    unsigned short
                     PaperLengthMax;
                     PaperSource; **
    unsigned short
                     PaperName[32]; **
    char
                     Borderless: **
    unsigned short
                     TrimTop: **
    short
                     TrimBottom; **
    short
                     TrimLeft; **
    short
                     TrimRight; **
    short
    unsigned short
                     PaperTone; **
    unsigned char
                     Reserve[38];
} WSQSS_PAPER_INFO_AD;
** shows differences from QSS_PAPER_INFO or WSQSS_PAPER_INFO.
PaperWidth [out]
    Paper width (unit: 1/10 mm)
Resolut [out]
    Default printing resolution (unit: 1/10 dpi)
    When different printing resolutions are designated for paper with the same paper width and the
    same paper surface, the paper will be treated as 2 different types of paper.
MagazineState [out]
    Location of the magazine installed. Refer to "NetOrder 2.3.0 API Reference".
PaperRemaind [out]
    The length of the remaining paper in the paper magazine (unit: 1/10 mm)
    When it is QSS MAGAZINE TAKEUP, it specifies the length of paper that is taken up.
    In case of the sheet paper, 0 is set.
Surface [out]
    Paper surface number (range: 1 to 4)
PaperLengthMin [out]
PaperLengthMax [out]
    Available range of the paper advance length (unit: 1/10 mm)
    PaperLengthMin is minimum possible advance length and PaperLengthMax is maximum possible
    advance length.
    In case of the sheet paper, the height of the resultant paper is specified for both PaperLengthMin
    and PaperLengthMax. With the dry minilab, the top and bottom of the paper will be cut while
    printing. The size that the length to be cut from the paper is excluded is specified for this variable.
PaperSource [out]
```

Type of paper source. The paper type to be supplied is specified.

QSS_PAPERSOURCE_ROLL	0	Roll paper
QSS_PAPERSOURCE_SHEET	1	Sheet paper

PaperName [out]

Paper name (32 byte)

The string is NULL terminated. In case of the roll paper, paper name is not specified.

Borderless [out]

Specify the presence of white border. In case of the roll paper, the resultant print will be always borderless.

QSS_TRUE	Borderless
QSS_FALSE	With border

TrimTop [out]

TrimBottom [out]

TrimLeft [out]

TrimRight [out]

Amount of cropping (unit: 1/10 mm)

Actual print area will differ depending on the paper type or the presence of the border even with the same paper size. When the application creates the print image of the real size, the image needs to be cropped so the image matches the print area. This variable specifies the amount of cropping, and is specified with positive value for borderless paper and with negative value for paper with border.

PaperTone [out]

Gradation

Color depth for a pixel is set as a bit value to represent the gradation of paper. To confirm which bit value is set, apply logical AND operator (&) for each bit.

QSS_PAPER_T	ONE_24	0 bit	24 bpp
QSS_PAPER_T	ONE_36	1 bit	36 bpp
QSS_PAPER_T	ONE_48	2 bit	48 bpp

Reserve

Unused

unsigned short

8.3. QSS_FRAME_PARAM_AD(WSQSS_FRAME_PARAM_AD)

typedef struct QSS FRAME PARAM AD {

OrderNo:

unsigned short FrameNum: unsigned short FrameNo: char FileName[18]: FileSize: unsigned long unsigned long ImageFormat: unsigned short PrintSize; unsigned short RepeatNum; unsigned short RepeatPos; char CvpString1[120]; CvpString2[120]; char unsigned short CvpFlg; unsigned short PaperWidth; unsigned short PaperLength; unsigned short Surface; unsigned short WithBorder; unsigned short PaperFittingFlg; unsigned short ImageXPixels; unsigned short ImageYPixels; unsigned short Reserve1; unsigned hyper RefId; unsigned short SizeRate; unsigned short Rotate;

```
short
                     CenterX;
    short
                     CenterY;
                     Reserve2[8];
    char
                     PaperName[32]; **
    char
                     Resolut; **
    unsigned short
                     PaperTone; **
    unsigned short
                     TrimStartPointX; **
    unsigned short
                     TrimStartPointY; **
    unsigned short
    unsigned short
                     TrimSizeX; **
                     TrimSizeY; **
    unsigned short
                     TrimUnitSize; **
    unsigned short
    unsigned short
                     EnablePaperFittingFlg; **
                     FrontPrintString[32]; **
    char
    unsigned short
                     FrontPrintFlg; **
    unsigned char
                     Reserve[78];
} QSS_FRAME_PARAM_AD;
[For TCP/IP]
typedef struct _WSQSS_FRAME_PARAM_AD {
    unsigned short
                     OrderNo;
    unsigned short
                     FrameNum;
    unsigned short
                     FrameNo:
                     FileName[18];
    char
    unsigned long
                     FileSize;
    unsigned long
                     ImageFormat;
    unsigned short
                     PrintSize;
    unsigned short
                     RepeatNum;
    unsigned short
                     RepeatPos:
    char
                     CvpString1[120];
    char
                     CvpString2[120];
    unsigned short
                     CvpFlg;
    unsigned short
                     PaperWidth;
    unsigned short
                     PaperLength;
    unsigned short
                     Surface:
    unsigned short
                     WithBorder:
                     PaperFittingFlg;
    unsigned short
                     ImageXPixels;
    unsigned short
    unsigned short
                     ImageYPixels;
    unsigned short
                     Reserve1;
    unsigned hyper
                     RefId:
    unsigned short
                     SizeRate;
    unsigned short
                     Rotate:
                     CenterX;
    short
                     CenterY;
    short
    unsigned char
                     Reserve2[8];
    char
                     PaperName[32]; **
    unsigned short
                     Resolut; **
    unsigned short
                     PaperTone; **
    unsigned short
                     TrimStartPointX; **
    unsigned short
                     TrimStartPointY; **
    unsigned short
                     TrimSizeX; **
                     TrimSizeY; **
    unsigned short
                     TrimUnitSize; **
    unsigned short
                     EnablePaperFittingFlg; **
    unsigned short
    char
                     FrontPrintString[32]; **
    unsigned short
                     FrontPrintFlg; **
    unsigned char
                     Reserve[78];
```

} WSQSS_FRAME_PARAM_AD;

** shows differences from QSS_FRAME_PARAM and QSS_FRAME_PARAM2.

OrderNo [in]

Request number. Specify any number (range: 1 to 65535)

When 65535 (0xFFFF) is specified, RefId becomes valid.

FrameNum [in]

Number of the image. Specify the number of the image included in the order (range: 1 to 9999).

FrameNo [in]

Frame number (range: 1~9999)

FileName [in]

Name of the image file (17 byte)

The string is NULL terminated.

FileSize [in]

File size (unit: byte)

Specify the file size of the image to be sent to the printer.

ImageFormat [in]

Image format. Specify the format of the image to be sent to the printer.

QSS_FORMAT_JPEG	JPEG
QSS_FORMAT_BMP	BMP
QSS_FORMAT_TIFF	TIFF
QSS_FORMAT_PHOTOSHOP	PSD

Supported format will differ depending on the printer. You can check which format is supported with SupportImageFormat of QSS_PRINTER_STATE of QssGetPrinterState().

PrintSize [in]

Print size. When duplex printing is specified, this variable will be ignored.

QSS_PRINT_SIZE_C	The values of PaperWidth, PaperLengthC, Surface and
	WithBorderC of QSS_ORDER_PARAM_AD are applied.
QSS_PRINT_SIZE_P	The values of PaperWidth, PaperLengthP, Surface and
	WithBorderP of QSS_ORDER_PARAM_AD are applied.
QSS_PRINT_SIZE_H	The values of PaperWidth, PaperLengthH, Surface and
	WithBorderH of QSS_ORDER_PARAM_AD are applied.
QSS_PRINT_SIZE_FREE_C	The values of PaperWidth, PaperLength and Surface of
	QSS_FRAME_PARAM_AD and that of WithBorderC of
	QSS_ORDER_PARAM_AD are applied.
QSS_PRINT_SIZE_FREE_P	The values of PaperWidth, PaperLength and Surface of
	QSS_FRAME_PARAM_AD and that of WithBorderP of
	QSS_ORDER_PARAM_AD are applied.
QSS_PRINT_SIZE_FREE_H	The values of PaperWidth, PaperLength and Surface of
	QSS_FRAME_PARAM_AD and that of WithBorderH of
	QSS_ORDER_PARAM_AD are applied.

RepeatNum [in]

Number of repeat print (range: 0 to 9999)

When duplex printing is specified, this variable will be ignored.

RepeatPos [in]

Position of repeat count printing. Specify the position to print the repeat count as CVP. When you do not want the repeat count to be printed, specify 255. With the dry minilab that supports duplex printing, this variable will be ignored.

CvpString1 [in]

CvpString2 [in]

CVP string. Specify the string to be printed as CVP. Specify the string to be printed on the 1st line of CVP printing in CvpString1, and that on the 2nd line in CvpString2. With the dry minilab that supports duplex printing, this variable will be ignored.

CvpFlg [in]

Specify whether the printer automatically creates the CVP string to use or uses the strings specified in CvpString1 and/or CvpString2. With the dry minilab that supports duplex printing, this variable will be ignored.

QSS_CVP_AUX	Use the strings specified in CvpString1 and CvpString2.
QSS_CVP_1QSS2AUX	Use the string specified in CvpString2.
QSS_CVP_1AUX2QSS	Use the string specified inCvpString1.
QSS_CVP_QSS	CvpString1 and CvpString2 not used.

PaperWidth [in]

Paper width (unit: 1/10 mm)

Specify the width of the paper to use.

When paper name is specified in QSS_FRAME_PARAM_AD::PaperName (i.e. when the type of sheet paper to use for printing is specified), this variable will not be used, so it is not necessary to set any value.

PaperLength [in]

Paper advance length (height) (unit: 1/10 mm)

Specify the advance length/height of the paper to be printed. You can check the available range with QssGetPaperAD(). In case of printing on the sheet paper, specify the value of

QSS_PAPER_INFO_AD::PaperLengthMin of QssGetPaperAD ().

Surface [in]

Paper surface.

Specify the surface type of the peper to use (range: 1-4)

When paper name is specified in QSS_FRAME_PARAM_AD::PaperName (i.e. when the type of sheet paper to use for printing is specified), this variable will not be used, so it is not necessary to set any value. WithBorder [in]

Specify the width of border. (range: 0-99, unit: 1/10 mm)

To print a print with border on sheet paper, specify borderless paper. Otherwise, the resulting border will not be of the intended width. When this variable is set to 0,

QSS_ORDER_PARAM_AD::WithBorder (border width of order information) will be used. PaperFittingFlg [in]

Paper fitting. Specify the size of the image to be printed.

When QSS_FRAME_PARAM_AD::EnablePaperFittingFlg (paper fitting flag) is 0, this variable will be ignored, and QSS_FRAME_PARAM_AD::PaperFittingFlg (paper fitting of order information) will be used.

mormation, will be asea.	
QSS_PF_CUT	Cut (Crop)
	Size of image will be adjusted so that the resulting print will
	not include any border in it. In case the aspect ratio of image
	and of page is different, some part of image may not appear
	on the resulting print.
QSS_PF_WHOLE	Overall (Shrink)
	Size of image will be adjusted so that the entire image will
	appear on the resulting print. In case the aspect ratio of
	image and page is different, white border may appear on the
	end of the resulting print.
QSS_PF_SAME	Real (Real size)
	Original size of the image will be maintained with no
	resizing.

ImageXPixels [in]

Unused

ImageYPixels [in]

Unused

Reserve1

Unused

RefId [in]

Reference number. Specify any number. When the number exceeds 65535, RefId is used (range: 1 to 999999999999).

SizeRate [in]

Unused

Rotate [in]

Unused

CenterX [in]

Unused

CenterY [in]

Unused

PaperName [in]

Paper name (32 byte)

The string is NULL terminated. In case of printing on the sheet paper, specify the paper name of the paper information (QSS_PAPER_INFO_AD). In case of printing on the roll paper, specify NULL.

Resolut [in]

Resolution (unit: 1/10 dpi)

Specify the resolution of paper to use for printing. You can confirm the assignable values with QssGetPaperAD(). When 0 is set in this variable, the default resolution of the paper will be used.

PaperTone [in]

Gradation

Color depth for a pixel is specified to represent the gradation of paper.

You can confirm the assignable values with QssGetPaperAD().

In case QSS PAPER TONE NONE is set, gradation specified on the printer will be used.

QSS_PAPER_TONE_NONE	Not specify
QSS_PAPER_TONE_24	24 bpp
QSS_PAPER_TONE_36	36 bpp
QSS_PAPER_TONE_48	48 bpp

TrimStartPointX [in]

Unused

TrimStartPointY [in]

Unused

TrimSizeX [in]

Unused

TrimSizeY [in]

Unused

TrimUnitSize [in]

Unused

EnablePaperFittingFlg [in]

Paper fitting flag

When paper fitting (QSS_FRAME_PARAM_AD::PaperFittingFlg) is not to be used, set 0.

Otherwise set 1.

FrontPrintString [in]

Text string for front print (32 byte)

Specify the text string for front print. Specify any Noritsu character code and NULL-terminate the string. You may set up to 31 characters, but the number of characters to be printed will vary depending on the type of printer and the advance length of the paper.

In case QSS_FRAME_PARAM_AD::FrontPrintFlg (front print printing position) is set to "QSS_FP_NONE" (no front print), this variable will be ignored.

FrontPrintFlg [in]

Unused

Reserve

Unused

8.4. QSS ORDER PARAM AD(WSQSS ORDER PARAM AD)

typedef struct _QSS_ORDER_PARAM_AD {

unsigned short OrderNo; unsigned short FrameNum;

```
unsigned short
                     PaperWidth;
    unsigned short
                     PaperLengthC;
    unsigned short
                     PaperLengthP;
    unsigned short
                     PaperLengthH;
    unsigned short
                     Surface;
    unsigned short
                     WithBorderC;
    unsigned short
                     WithBorderP;
    unsigned short
                     WithBorderH;
    unsigned short
                     IndexPrintFlg;
    unsigned short
                     PaperFittingFlg;
                     IndexPaperWidth;
    unsigned short
    unsigned short
                     IndexSurface;
    unsigned short
                     CmsFlg;
    unsigned short
                     Reserve1;
    unsigned hyper
                    RefId;
    unsigned short
                     SorterNum;
                     PaperName[32]; **
    char
                     BothSidePrint; **
    unsigned short
                     Copies; **
    unsigned short
                     Collate; **
    unsigned short
                     FastPrintFlg; **
    unsigned short
    unsigned short
                     Resolut: **
                     PaperTone; **
    unsigned short
    unsigned short
                     PaperLengthMin; **
    unsigned short
                     PaperLengthMax; **
    unsigned short
                     PaperWidthB; **
                     PaperSurfaceB; **
    unsigned short
    char
                     PaperNameB[32]; **
                     ResolutB; **
    unsigned short
                     PaperToneB; **
    unsigned short
    unsigned short
                     PaperLengthMinB; **
                     PaperLengthMaxB; **
    unsigned short
                     PaperWidthC; **
    unsigned short
    unsigned short
                     PaperSurfaceC; **
                     PaperNameC[32]; **
    char
                     ResolutC: **
    unsigned short
                     PaperToneC: **
    unsigned short
                     PaperLengthMinC; **
    unsigned short
    unsigned short
                     PaperLengthMaxC; **
    unsigned short
                     PaperWidthD; **
    unsigned short
                     PaperSurfaceD; **
                     PaperNameD[32]; **
    char
    unsigned short
                     ResolutD; **
    unsigned short
                     PaperToneD; **
    unsigned short
                     PaperLengthMinD; **
    unsigned short
                     PaperLengthMaxD; **
    unsigned short
                     IndexPrintNum; **
    unsigned short
                     EnablePriority; **
    unsigned short
                     Priority; **
    unsigned short
                     PrintMode; **
    unsigned short
                     Wait; **
    unsigned short
                     BlankPageNum; **
    unsigned char
                     Reserve[6];
} QSS_ORDER_PARAM_AD;
[For TCP/IP]
typedef struct _WSQSS_ORDER_PARAM_AD {
```

```
unsigned short
                    OrderNo;
   unsigned short
                    FrameNum;
   unsigned short
                    PaperWidth;
   unsigned short
                    PaperLengthC;
   unsigned short
                    PaperLengthP;
   unsigned short
                    PaperLengthH;
   unsigned short
                    Surface;
   unsigned short
                    WithBorderC;
   unsigned short
                    WithBorderP;
                    WithBorderH;
   unsigned short
   unsigned short
                    IndexPrintFlg;
                    PaperFittingFlg;
   unsigned short
                    IndexPaperWidth;
   unsigned short
   unsigned short
                    IndexSurface;
   unsigned short
                    CmsFlg;
   unsigned short
                    Reserve1;
   unsigned _int64
                    RefId;
   unsigned short
                    SorterNum;
                    PaperName[32]; **
   char
                    BothSidePrint; **
   unsigned short
   unsigned short
                    Copies; **
   unsigned short
                    Collate: **
   unsigned short
                    FastPrintFlg; **
   unsigned short
                    Resolut: **
                    PaperTone: **
   unsigned short
   unsigned short
                    PaperLengthMin; **
   unsigned short
                    PaperLengthMax; **
   unsigned short
                    PaperWidthB; **
                    PaperSurfaceB; **
   unsigned short
   char
                    PaperNameB[32]; **
                    ResolutB; **
   unsigned short
                    PaperToneB: **
   unsigned short
   unsigned short
                    PaperLengthMinB; **
                    PaperLengthMaxB; **
   unsigned short
                    PaperWidthC; **
   unsigned short
   unsigned short
                    PaperSurfaceC; **
                    PaperNameC[32]; **
   char
                    ResolutC: **
   unsigned short
   unsigned short
                    PaperToneC; **
   unsigned short
                    PaperLengthMinC; **
   unsigned short
                    PaperLengthMaxC; **
   unsigned short
                    PaperWidthD; **
   unsigned short
                    PaperSurfaceD; **
   unsigned short
                    PaperNameD[32]; **
   unsigned short
                    ResolutD; **
   unsigned short
                    PaperToneD; **
   unsigned short
                    PaperLengthMinD; **
   unsigned short
                    PaperLengthMaxD; **
   unsigned short
                    IndexPrintNum; **
   unsigned short
                    EnablePriority; **
   unsigned short
                    Priority; **
                    PrintMode; **
   unsigned short
   unsigned short
                    Wait; **
    unsigned short
                    BlankPageNum; **
    unsigned char
                    Reserve[6];
} WSQSS_ORDER_PARAM_AD;
```

** shows differences from QSS_ORDER_PARAM and QSS_ORDER_PARAM2.

OrderNo [in]

Request number. Specify any number (range: 1 to 65535).

When 65535 (0xFFFF) is specified, RefId becomes valid.

FrameNum [in]

Number of the image. Specify the number of the image included in the order (range: 1 to 9999).

PaperWidth [in]

Paper width. Specify the width of the paper to use (unit: 1/10 mm).

When paper name is specified in QSS_ORDER_PARAM_AD::PaperName (i.e. when the type of sheet paper to use for printing is specified), this variable will not be used, so it is not necessary to set any value.

PaperLengthC [in]

PaperLengthP [in]

PaperLengthH [in]

Paper advance length (height) (unit: 1/10 mm)

Specify the advance length/height of the paper to be printed.

You can check the available range with QssGetPaperAD(). In case of printing on the sheet paper, specify the value of QSS_PAPER_INFO_AD::PaperLengthMin of QssGetPaperAD ().

Surface [in]

Paper surface. Specify the paper surface to be printed (range: 1 to 4).

When paper name is specified in QSS_ORDER_PARAM_AD::PaperName (i.e. when the type of sheet paper to use for printing is specified), this variable will not be used, so it is not necessary to set any value.

WithBorderC [in]

WithBorderP [in]

WithBorderH [in]

Border width. Specify the border width of the print (range: 0 to 99, unit: 1/10 mm).

In case of printing with border on the sheet paper, specify the borderless paper. If the borderless paper is not specified, the border width specified will not appear correctly.

IndexPrintFlg [in]

Unused

PaperFittingFlg [in]

Paper fitting. Specify the size of the image to be printed.

ruper mang. Speeny the size of the	8 F
QSS_PF_CUT	Cut
	Adjust the image size so it does not generate any white
	border on the page. A part of image may not be printed.
QSS_PF_WHOLE	Whole
	Adjust the image size so the whole image is printed on the
	page. White border may appear on the page.
QSS_PF_SAME	Real size
	Images are printed with actual image data size.

IndexPaperWidth [in]

Unused

IndexSurface [in]

Unused

CmsFlg [in]

Color matching. Specify whether color matching will be applied. When color matching is performed with the application, specify QSS_CMS_OFF.

QSS_CMS_ON	Color matching will be performed.
QSS_CMS_OFF	Color matching will not be performed.

Reserve1

Unused

RefId [in]

Reference number. Specify any number. When the number exceeds 65535, RefId is used (unit: 1 to 9999999999999).

SorterNum

Unused

PaperName [in]

Paper name (32 byte)

The string is NULL terminated. In case of printing on the sheet paper, specify the paper name of the paper information (QSS_PAPER_INFO_AD). In case of printing on the roll paper, specify NULL.

BothSidePrint [in]

Duplex printing. Specify whether duplex printing will be performed

Duplex printing. Speetly wheth	er duplex printing win be performed:
QSS_TRUE	Duplex printing will be performed. When the printer does
	not support duplex printing, error
	QSS_NOT_SUPPORT_BOTHSIDEPRINT will be returned.
QSS_FALSE	Duplex printing will not be performed.
Other それ以外	Duplex printing will not be performed.

Copies [in]

Number of copies. Specify the number of copies (range: 1 to 9999).

When the number of copies is specified, the number of copies specified for each image (QSS_FRAME_PARAM_AD::RepeatNum of QssTransmitFile()) will be ignored. When 0 is set, the number of copies specified for each image will be used.

When duplex printing is to be performed (i.e. QSS_ORDER_PARAM_AD:: BothSidePrint is set to QSS_TRUE), or collation is to be performed (QSS_ORDER_PARAM_AD::Collate is set to QSS_TRUE), this variable must be set.

Collate [in]

Specify whether to collate prints.

QSS_TRUE	When multiple copies of photobook or multiple sets of photos are printed, they will be collated as shown in the figure below.
QSS_FALSE	No collation
Others	No collation.

FastPrintFlg [in]

Fast print flag. Specify whether to perform fast print.

QSS_FAST_PRINT_OFF	Fast print function will not be used.
QSS_FAST_PRINT_ON	Fast print function will be used.

Resolut [in]

Specify the resolution of paper to use for printing (unit: 1/10 dpi). When 0 is set in this variable, the default resolution of the paper will be used.

PaperTone [in]

Gradation

Color depth for a pixel is specified to represent the gradation of paper. In case

QSS_PAPER_TONE_NONE is set, gradation specified on the printer will be used.

QSS_PAPER_TONE_NONE	Not specify
QSS_PAPER_TONE_24	24 bpp
QSS_PAPER_TONE_36	36 bpp
QSS_PAPER_TONE_48	48 bpp

PaperLengthMin [in]

PaperLengthMax [in]

Specify the minimum and maximum paper advance lengths to be applied to the order (unit: 1/10 mm). This variable will be used by EZ Controller to determine which printer will be used for printing the order when multiple printers are connected to EZ Controller.

"QSS_INVALID_PARAMETER" will return in the following cases:

- When 0 is set to one of these variables.
- When the PaperLengthMin value is bigger than the PaperLengthMax value.

PaperWidthB [in]

Specify the width of the paper to use for printing. (unit: 1/10 mm)

When paper name is specified in QSS_ORDER_PARAM_AD::PaperNameB (i.e. when the type of sheet paper to use for printing is specified), this variable will not be used, so it is not necessary to set any value.

PaperSurfaceB [in]

Specify the surface type of the paper to use for printing. (range: 1-4)

When paper name is specified in QSS_ORDER_PARAM_AD::PaperNameB (i.e. when the type of sheet paper to use for printing is specified), this variable will not be used, so it is not necessary to set any value.

PaperNameB [in]

Specify the paper name (32 byte).

The string must be NULL terminated. To print on sheet paper, specify the paper name in the paper information (QSS_PAPER_INFO_AD). To print on roll paper, set NULL.

ResolutB [in]

Specify the resolution of paper to use for printing (unit: 1/10 dpi). When 0 is set in this variable, the default resolution of the paper will be used.

PaperToneB [in]

Gradation

Color depth for a pixel is specified to represent the gradation of paper.

In case QSS_PAPER_TONE_NONE is set, gradation specified on the printer will be used.

QSS_PAPER_TONE_NONE	Not specify
QSS_PAPER_TONE_24	24 bpp
QSS_PAPER_TONE_36	36 bpp
QSS_PAPER_TONE_48	48 bpp

PaperLengthMinB [in]

PaperLengthMaxB [in]

Specify the minimum and maximum paper advance lengths to be applied to the order (unit: 1/10 mm). This variable will be used by EZ Controller to determine which printer will be used for printing the order when multiple printers are connected to EZ Controller.

"QSS_INVALID_PARAMETER" will return in the following cases:

- When 0 is set to one of these variables.
- When the PaperLengthMinB value is bigger than the PaperLengthMaxB value.

PaperWidthC [in]

Specify the width of the paper to use for printing. (unit: 1/10 mm)

When paper name is specified in QSS_ORDER_PARAM_AD::PaperNameC (i.e. when the type of sheet paper to use for printing is specified), this variable will not be used, so it is not necessary to set any value.

PaperSurfaceC [in]

Specify the surface type of the paper to use for printing. (range: 1-4)

When paper name is specified in QSS_ORDER_PARAM_AD::PaperNameC (i.e. when the type of sheet paper to use for printing is specified), this variable will not be used, so it is not necessary to set any value.

PaperNameC [in]

Specify the paper name (32 byte).

The string must be NULL terminated. To print on sheet paper, specify the paper name in the paper information (QSS_PAPER_INFO_AD). To print on roll paper, set NULL.

ResolutC [in]

Specify the resolution of paper to use for printing (unit: 1/10 dpi). When 0 is set in this variable, the default resolution of the paper will be used.

PaperToneC [in]

Gradation

Color depth for a pixel is specified to represent the gradation of paper.

In case QSS_PAPER_TONE_NONE is specified, gradation specified on the printer will be used.

QSS_PAPER_TONE_NONE	Not specify
QSS_PAPER_TONE_24	24 bpp
QSS_PAPER_TONE_36	36 bpp
QSS_PAPER_TONE_48	48 bpp

PaperLengthMinC [in]

PaperLengthMaxC [in]

Specify the minimum and maximum paper advance lengths to be applied to the order (unit: 1/10 mm). This variable will be used by EZ Controller to determine which printer will be used for printing the order when multiple printers are connected to EZ Controller.

"QSS_INVALID_PARAMETER" will return in the following cases:

- When 0 is set to one of these variables.
- When the PaperLengthMinC value is bigger than the PaperLengthMaxC value.

PaperWidthD [in]

Specify the width of the paper to use for printing. (unit: 1/10 mm)

When paper name is specified in QSS_ORDER_PARAM_AD::PaperNameD (i.e. when the type of sheet paper to use for printing is specified), this variable will not be used, so it is not necessary to set any value.

PaperSurfaceD [in]

Specify the surface type of the paper to use for printing. (range: 1-4)

When paper name is specified in QSS_ORDER_PARAM_AD::PaperNameD (i.e. when the type of sheet paper to use for printing is specified), this variable will not be used, so it is not necessary to set any value.

PaperNameD [in]

Specify the paper name (32 byte).

The string must be NULL terminated. To print on sheet paper, specify the paper name in the paper information (QSS_PAPER_INFO_AD). To print on roll paper, set NULL.

ResolutD [in]

Specify the resolution of paper to use for printing (unit: 1/10 dpi). When 0 is set in this variable, the default resolution of the paper will be used.

PaperToneD [in]

Gradation

Color depth for a pixel is specified to represent the gradation of paper.

In case QSS_PAPER_TONE_NONE is specified, gradation specified on the printer will be used.

QSS_PAPER_TONE_NONE	Not specify
QSS_PAPER_TONE_24	24 bpp
QSS_PAPER_TONE_36	36 bpp
QSS_PAPER_TONE_48	48 bpp

PaperLengthMinD [in]

PaperLengthMaxD [in]

Specify the minimum and maximum paper advance lengths to be applied to the order (unit: 1/10 mm). This variable will be used by EZ Controller to determine which printer will be used for printing the order when multiple printers are connected to EZ Controller.

"QSS_INVALID_PARAMETER" will return in the following cases:

- When 0 is set to one of these variables.
- When the PaperLengthMinD value is bigger than the PaperLengthMaxD value.

IndexPrintNum [in]

Unused.

EnablePriority [in]

Order priority flag that specifies whether or not to enable order priority

(QSS_ORDER_PARAM_AD::Priority). Set 0 to disable it, and 1 to enable it.

Priority [in]

Specify the priority of order. (range: 0-65535)

This variable is only available with NetOrder ver 3.0.0 and up. With the earlier versions of NetOrder, this variable will be ignored and "QSS_PRIORITY_NORMAL" will always be applied. To use this variable, set a value bigger than 0x03000000 to QSS_CLIENT_INFO ::Version (version of client information), and set "1" to QSS_ORDER_PARAM_AD::EnablePriority (order priority flag). When QSS_ORDER_PARAM_AD::EnablePriority is not set to 1, this variable will be ignored.

QSS_PRIORITY_HIGHEST	0-99	Highest priority
QSS_PRIORITY_HIGH	100-199	High priority
QSS_PRIORITY_NORMAL	200-299	Normal
QSS_PRIORITY_LOW	300-65534	Low priority
OSS PRIORITY NONE	65535	No priority specified

PrintMode [in]

Specify the printing method.

QSS_PRINT_MODE_AUTO	AUTO
QSS_PRINT_MODE_PJP	РЈР
OSS PRINT MODE PPI	PPI

Wait [in]

Order hold flag. Specify whether or not to hold the order received.

<u> </u>	
QSS_WAIT_OFF	When an order is received, set the status of the order to
	"waiting to be printed".
	(Start printing as soon as the printer is ready.)
QSS_WAIT_ON	When an order is received, set the status of the order to "wait
	(hold)".

BlankPageNum [in]

Specify the number of blank pages to be inserted to the order when performing duplex printing. (range: 0-9999)

This variable must be set to insert a blank page for duplex printing by using the fast print function. Reserve

Unused

8.5. QssGetPrinterInfo

Refer to NetOrder 2.3.0 API Reference.

8.6. QssGetPaperAD

long QssGetPaperAD (

short Flag,

long BufferNum,

long *PaperNum,

QSS_PAPER_INFO_AD * PaperInfo);

Flag [in]

Get flag. Specify the information to get

out mag. Speen j the information to get		
0	Get the information of the paper that is installed on the printer.	
1	Get the information of all the available paper.	

BufferNum [in]

Number of paper information to store. Specify the number of paper information (QSS_PAPER_INFO_AD) to be stored in PaperInfo.

PaperNum [out]

Return the number of the paper information.

PaperInfo [out]

Area where the paper information is stored

8.6.1. Command for TCP/IP

Request	2100H						
1		TQssMsg	Flag				
		16	2				
Response	2101H						
1		TQssMsg	WSQSS_RESULT	TotalCount	SequenceNo	WSQSS_PAPER_INFO_AD	
		16	32	4	4	100	
					1		

TQssMsg [in]

Set the header information (TQssMsg).

Flag [in]

Get flag. Specify the information to get.

0	Get the information of the paper that is installed on the printer.
1	Get the information of all the available paper.

WSSQSS RESULT [out]

Return the result (WSQSS_RESULT).

TotalCount [out]

Return the number of the paper information.

SequenceNo [out]

Response number. The number of the response matches that of the paper information.

WSQSS_PAPER_INFO_AD [out]

Paper information

8.6.2. Return Value

Return QSS_SUCCESS when succeeded, else return QSS_FAIL. When there exists paper information that is not gotten, return QSS_REMAINING_DATA.

8.6.3. Description

Get the information of the paper that is installed on the printer or the available paper with the get flag. When 0 is specified in BufferNum, return PaperNum that the number of paper information is set. The usage is basically the same as that of QssGetPaper().

8.7. QssTransmitFileAD

long QssTransmitFileAD(

QSS_CLIENT_INFO ClientInfo,

QSS_FRAME_PIPE Pipe,

QSS_FRAME_PARAM_AD FrameParam);

ClientInfo

Set the caller Client information (QSS_CLIENT_INFO).

Pipe

Set the RPC pipe information (QSS_FRAME_PIPE).

FrameParam

Set the frame information (QSS_FRAME_PARAM_AD).

8.7.1. Command Format for TCP/IP

Request	2200H					
1		TQssMsg	WSQSS_CLIENT_INFO		WSQSS_FRAME_PARAM_AD	Image data
		16	96		480	Variable
Response	2201H					
Response	220111	TQssMsg	WSQSS_RESULT			
		16	32			

TQssMsg [in]

Set the header information (TQssMsg).

WSQSS_CLIENT_INFO [in]

Set the Client information (WSQSS_CLIENT_INFO).

WSQSS_FRAME_PARAM_AD [in]

Set the frame information (WSQSS_FRAME_PARAME_AD).

WSSQSS_RESULT [out]

Return the result (WSQSS_RESULT).

8.7.2. Return Value

Return OSS SUCCESS when succeeded, else return either of the following:

Return Q55_50CCL55 when succeeded, er	se return either of the following.
QSS_INVALID_ORDERNO	Request number is out of the range or has been
	already used.
QSS_ INVALID_FRAMENO	Invalid frame number
QSS_NOT_SUPPORT_FORMAT	Image format not supported
QSS_INVALID_REPEATNUM	Invalid repeat number
QSS_INVALID_PAPER	Invalid paper
	When the specified paper is not found,
	QSS_INVALID_PAPER will be returned, too.
QSS_INVALID_PAPERFITTING	Invalid paper fitting
QSS_INVALID_PAPERLENGTH	Invalid paper length
QSS_RECEIVE_ABORT	Order was rejected or printing was cancelled
QSS_INVALID_PARAMETER	The variable set is inconsistent with paper setting
	of QssSetOrderAD, 0 is set to one of these
	variables, or the minimum value set for paper
	advance length is bigger than maximum value.

8.8. QssSetOrderAD

long QssSetOrderAD (

QSS_CLIENT_INFO ClientInfo,

Chentinio,

QSS_ORDER_PARAM_AD OrderParam);

ClientInfo [in]

Set the caller Client information (QSS_CLIENT_INFO).

OrderParam [in]

Set the order information (QSS_ORDER_PARAM_AD).

8.8.1. Command format for TCP/IP

Request	2300H				
1		TQssMsg	WSQSS_CLIENT_INFO	O WSQSS_ORDER_PARAM_AD	
		16	96	240	
Response	2301H				
Response	230111	TQssMsg	WSQSS_RESULT		
		16	32		

TQssMsg [in]

Set the header information (TQssMsg).

WSQSS_CLIENT_INFO [in]

Set the Client information (WSQSS_CLIENT_INFO).

WSQSS_ORDER_PARAM_AD [in]

Set the order information (QSS_ORDER_PARAM_AD).

WSSQSS_RESULT [out]

Return the result (WSQSS_RESULT).

8.8.2. Return Value

Return QSS_SUCCESS when succeeded, else return either of the following:

QSS_INVALID_ORDERNO	Request number is out of the range or has been already used.
QSS_INVALID_PAPER	Invalid paper
	When the specified paper is not found,
	QSS_INVALID_PAPER will be returned, too.
QSS_INVALID_FRAMENUM	Invalid frame number
QSS_INVALID_WBSIZE	Invalid white border width
QSS_INVALID_INDEXSIZE	Invalid index format
QSS_INVALID_PAPERFITTING	Invalid paper fitting
QSS_INVALID_PAPERLENGTH	Invalid paper advance length
QSS_RECEIVE_ABORT	Order rejected or print cancelled
QSS_NOT_SUPPORT_BOTHSIDEPRINT	Printer does not support duplex printing
QSS_INVALID_COPIES	Invalid number of copies
QSS_INVALID_BLANKPAGENUM	Invalid number of blank pages
QSS_INVALID_PARAMETER	The variable set is inconsistent with paper setting
	of QssSetOrderAD, 0 is set to one of these
	variables, or the minimum value set for paper
	advance length is bigger than maximum value.

8.8.3. Description

This API completes the order spool, and then the order is in print queue. The usage is basically the same as that of QssSetOrder().

8.9. QssSetBlankPageAD

ClientInfo [in]

Set the caller Client information (QSS_CLIENT_INFO).

OrderNo [in]

Request number. Specify any number (range: 1 to 65535). When 65535 (0xFFFF) is specified, Refld becomes valid.

RefId [in]

Reference number. Specify any number. When the number exceeds 65535, RefId is used (unit: 1 to 9999999999999).

8.9.1. Command for TCP/IP

Request	2400H					
1		TQssMsg	WSQSS_CLIENT_INFO	OrderNo	RefId	
		16	96	2	8	•
]
Response	2401H					
Response	240111	TQssMsg	WSQSS_RESULT			
		16	32			
			52			

TQssMsg [in]

Header information

WSQSS_CLIENT_INFO [in]

Set the Client information (WSQSS_CLIENT_INFO).

OrderNo [in]

Set the request number.

RefId [in]

Set the reference number.

WSSQSS_RESULT [out]

Return the result (WSQSS_RESULT).

8.9.2. Return Value

Return QSS_SUCCESS when succeeded, else return either of the following:

QSS_INVALID_ORDERNO	Request number is out of the range.
---------------------	-------------------------------------

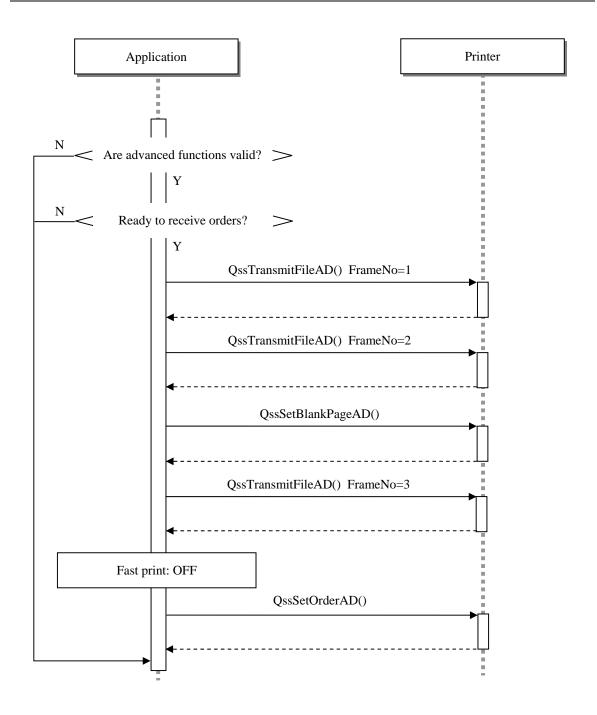
8.9.3. Description

This API inserts a blank page in the location called. When the fast print function is not to be used, call this API before calling QssSetOrderAD().

To use the fast print function, call this API as many times as the number of blank pages specified in order information (QSS_ORDER_PARAM_AD::BlankPageNum) of QssSetOrderAD(). When duplex printing is not specified, this API will be ignored.

For instance, if you want to make the 3rd page blank, call this API after QssTrasmitFile() of the 2nd frame is called as shown in the sequence below.

- When the fast print function is not used:

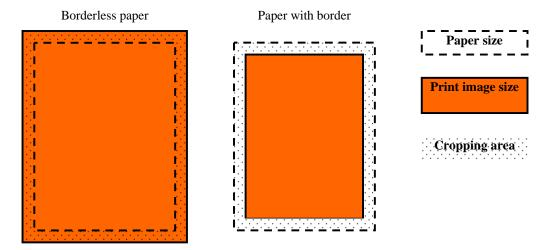


When the fast print function is used: Application Printer Are advanced functions valid? >> Ready to receive orders? Fast print: ON Number of blank pages: 1 QssSetOrderAD() QssTransmitFileAD() FrameNo=1 QssTransmitFileAD() FrameNo=2 QssSetBlankPageAD() $QssTransmitFileAD()\ FrameNo=3$

9. Note for Using the Advanced Functions

9.1. Printing on the Sheet Paper

- ♦ In case of printing on the sheet paper, specify the paper name of the sheet paper to be used in PaperName when the order is sent with QssSetOrderAD (), which specifies which type of paper (glossy, semi-glossy, etc) to use for printing.
- When you make the print image of the real size with the application, calculate the print image size so it matches the print area. The print area will differ depending on the paper type or the presence of white border. Cropping amount is specified with positive value for borderless paper and with negative value for paper with border.



How to calculate the print image size

Cropping area (top) (pixel) = TrimTop / 254 * Resolut Cropping area (bottom) (pixel) = TrimBottom / 254* Resolut Cropping area (left) (pixel) = TrimLeft / 254* Resolut Cropping area (right) (pixel) = TrimRight / 254* Resolut

Print image size (width) (pixel)

= PaperWidht / 254* Resolut + cropping area (left) + cropping area (right)

Print image size (height) (pixel)

- = PaperLenghtMin / 254 * Resolut + cropping area (top) + cropping area (bottom)
- In order to make a print with border, specify the borderless paper and specify the border width in QSS_ORDER_PARAM_AD::WithBorderC.

9.2. Duplex Printing

- ♦ You can check whether the printer supports duplex printing with EnableBothSidePrint of QSS_PRINTER_INFO:: of QssGetName().
- ♦ In order to perform duplex printing, specify QSS_TRUE in QSS_ORDER_PARAM_AD:: BothSidePrint and the number of copies in QSS_ORDER_PARAM_AD::Copies when the order information is sent with QssSetOrderAD ().
- In order to collate, specify QSS_TRUE in QSS_ORDER_PARAM_AD:: Collate.
- Odd page will be printed on the front and even page on back.
- Application will be responsible for printing of the binding margin and page number.

- Print size cannot be specified per image with duplex printing. One print size will be applied for each order.
- As the dry minilab that supports duplex printing does not have the CVP unit, CVP will be invalid.

9.3. Changing resolution

- ◆ In order to switch printing resolution, set the QSS_PAPER_INFO_AD::Resolut value (default printing resolution specified in paper information) that can be obtained via QssGetPaperAD() to the following paper resolution of the frame information of QssTransmitFileAD() or order information of QssSetOrderAD().
 - QSS_FRAME_PARAM_AD::Resolut
 - QSS_FRAME_PARAM_AD::ResolutB
 - QSS FRAME PARAM AD::ResolutC
 - QSS_FRAME_PARAM_AD::ResolutD
 - QSS_ORDER_PARAM_AD::Resolut
- In order to change gradation of print, set a bit value of QSS_PAPER_INFO_AD::PaperTone (paper gradation specified in paper information) that can be obtained via QssGetPaperAD() to the following paper gradation of the frame information of QssTransmitFileAD() or order information of QssSetOrderAD().
 - QSS_FRAME_PARAM_AD::PaperTone
 - QSS_FRAME_PARAM_AD::PaperToneB
 - QSS_FRAME_PARAM_AD::PaperToneC
 - QSS_FRAME_PARAM_AD::PaperToneD
 - QSS_ORDER_PARAM_AD::PaperTone

9.4. Setting up paper information

- When using 1 type of paper for printing of an order, set the paper information necessary for printing to the following variables of QSS_ORDER_PARAM_AD:
 - QSS_ORDER_PARAM_AD::PaperWidth
 - QSS ORDER PARAM AD::PaperSurface
 - QSS_ORDER_PARAM_AD::PaperName
 - QSS ORDER PARAM AD::Resolut
 - QSS_ORDER_PARAM_AD::PaperTone
 - QSS_ORDER_PARAM_AD::PaperLengthMin
 - QSS_ORDER_PARAM_AD::PaperLengthMax
- ♦ When using 2 different types of paper for printing of an order, set the paper information necessary for printing to the following variables of QSS_ORDER_PARAM_AD:
 - QSS_ORDER_PARAM_AD::PaperWidth
 - QSS ORDER PARAM AD::PaperSurface
 - QSS ORDER PARAM AD::PaperName
 - QSS_ORDER_PARAM_AD::Resolut
 - QSS ORDER PARAM AD::PaperTone
 - QSS_ORDER_PARAM_AD::PaperLengthMin
 - QSS_ORDER_PARAM_AD::PaperLengthMax
 - QSS_ORDER_PARAM_AD::PaperWidthB
 - QSS_ORDER_PARAM_AD::PaperSurfaceB
 - QSS_ORDER_PARAM_AD::PaperNameB
 - QSS_ORDER_PARAM_AD::ResolutB
 - QSS_ORDER_PARAM_AD::PaperToneB
 - QSS_ORDER_PARAM_AD::PaperLengthMinB
 - QSS_ORDER_PARAM_AD::PaperLengthMaxB
- ♦ When using 3 different types of paper for printing of an order, set the paper information necessary for printing to the following variables of QSS_ORDER_PARAM_AD:
 - QSS ORDER PARAM AD::PaperWidth

- QSS_ORDER_PARAM_AD::PaperSurface
- QSS_ORDER_PARAM_AD::PaperName
- QSS_ORDER_PARAM_AD::Resolut
- QSS_ORDER_PARAM_AD::PaperTone
- QSS_ORDER_PARAM_AD::PaperLengthMin
- QSS_ORDER_PARAM_AD::PaperLengthMax
- QSS_ORDER_PARAM_AD::PaperWidthB
- QSS_ORDER_PARAM_AD::PaperSurfaceB
- QSS_ORDER_PARAM_AD::PaperNameB
- QSS_ORDER_PARAM_AD::ResolutB
- QSS_ORDER_PARAM_AD::PaperToneB
- QSS_ORDER_PARAM_AD::PaperLengthMinB
- QSS_ORDER_PARAM_AD::PaperLengthMaxB
- QSS_ORDER_PARAM_AD::PaperWidthC
- QSS_ORDER_PARAM_AD::PaperSurfaceC
- QSS_ORDER_PARAM_AD::PaperNameC
- QSS_ORDER_PARAM_AD::ResolutC
- QSS_ORDER_PARAM_AD::PaperToneC
- QSS_ORDER_PARAM_AD::PaperLengthMinC
- QSS_ORDER_PARAM_AD::PaperLengthMaxC
- ♦ When using 4 different types of paper for printing of an order, set the paper information necessary for printing to the following variables of QSS_ORDER_PARAM_AD:
 - QSS_ORDER_PARAM_AD::PaperWidth
 - QSS_ORDER_PARAM_AD::PaperSurface
 - QSS_ORDER_PARAM_AD::PaperName
 - QSS_ORDER_PARAM_AD::Resolut
 - QSS_ORDER_PARAM_AD::PaperTone
 - QSS_ORDER_PARAM_AD::PaperLengthMin
 - QSS_ORDER_PARAM_AD::PaperLengthMax
 - QSS_ORDER_PARAM_AD::PaperWidthB
 - QSS_ORDER_PARAM_AD::PaperSurfaceB
 - QSS_ORDER_PARAM_AD::PaperNameB
 - QSS_ORDER_PARAM_AD::ResolutB
 - QSS ORDER PARAM AD::PaperToneB
 - QSS_ORDER_PARAM_AD::PaperLengthMinB
 - QSS ORDER PARAM AD::PaperLengthMaxB
 - QSS ORDER PARAM AD::PaperWidthC
 - QSS_ORDER_PARAM_AD::PaperSurfaceC
 - QSS_ORDER_PARAM_AD::PaperNameC
 - QSS_ORDER_PARAM_AD::ResolutC
 - QSS_ORDER_PARAM_AD::PaperToneC
 - QSS_ORDER_PARAM_AD::PaperLengthMinC
 - QSS_ORDER_PARAM_AD::PaperLengthMaxC
 - QSS ORDER PARAM AD::PaperWidthD
 - QSS_ORDER_PARAM_AD::PaperSurfaceD
 - QSS ORDER PARAM AD::PaperNameD
 - QSS_ORDER_PARAM_AD::ResolutD
 - QSS_ORDER_PARAM_AD::PaperToneD
 - $\quad QSS_ORDER_PARAM_AD:: Paper Length Min D$
 - QSS_ORDER_PARAM_AD::PaperLengthMaxD
- Ensure that the paper information of QSS_FRAME_PARAM_AD is included in the paper information set up with QSS_ORDER_PARAM_AD.

10. Note for Using the Fast Print Function

10.1. When not using the fast print function

- ♦ In order not to use the fast print function, set QSS_FAST_PRINT_OFF to QSS_ORDER_PARAM_AD::FastPrintFlg.
- ♦ In order not to use the fast print function, call QssTransmitFileAD() and QssSetOrderAD() as described below. Refer to "7. Sequence" for sequence.
 - (1) Call QssTransmitFileAD() as many as number of images.
 - (2) Call QssSetOrderAD().

10.2. When using the fast print function

- ♦ In order to use the fast print function, set QSS_FAST_PRINT_ON to QSS_ORDER_PARAM_AD::FastPrintFlg.
- ♦ In order to use the fast print function, call QssTransmitFileAD() and QssSetOrderAD() as described below. Refer to "7. Sequence" for sequence.
 - (1) Call QssSetOrderAD().
 - (2) Call QssTransmitFileAD() as many as number of images.